

Optimizing Patient Outcomes in Castration-Resistant Prostate Cancer: Moving Urologists From Knowledge to Action

A CME Activity

OVERVIEW

Evan Ya-Wen Yu, MD, provides his insights into the evolving management of patients with castration-resistant prostate cancer (CRPC) and the implications of the genomic landscape on CRPC. Since clinical trial evidence does not clearly inform sequencing strategies, Dr. Yu weaves his insight into this conundrum using 3 cases, with suggestions to help the urologist individualize treatment. The efficacy and safety of near-horizon investigational agents such as poly ADP ribose polymerase inhibitors and programmed death ligand-1 blocking agents are discussed.

CONTENT AREAS

- National Comprehensive Cancer Network guidelines on prostate cancer
- Clinical trials such as IMPACT, COU-AA-301 and -302, PREVAIL, PLATO, ALSYMPCA, AFFIRM, TROPIC, PROSELICA, FIRSTANA
- Prechemotherapy vs post-chemotherapy
- Sequencing
- Genomic landscape

FACULTY

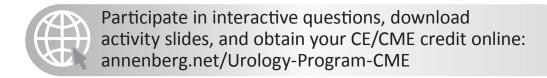


Evan Ya-Wen Yu, MD

Professor, Department of Medical Oncology
University of Washington School of Medicine
Member, Fred Hutchinson Cancer Research Center
Assistant Fellowship Director, Hematology and Oncology
Fellowship Training Program
University of Washington and Fred Hutchinson Cancer
Research Center
Clinical Trials Core Director Conitouring Medical

Clinical Trials Core Director, Genitourinary Medical Oncology, Seattle Cancer Care Alliance Seattle, Washington

This activity is supported by an independent educational grant from **AbbVie** and **Sanofi Genzyme**.







Optimizing Patient Outcomes in Castration-Resistant Prostate Cancer: Moving Urologists From Knowledge to Action

CE/CME Information

Target Audience

This activity was developed for urologists, oncologists and other health care professionals who have an interest in castration-resistant prostate cancer (CRPC).

Learning Objectives

At the conclusion of this activity, participants should be better able to:

- Implement a multidisciplinary approach to the management of patients with CRPC that ensures continuity of care
- Integrate current guidelines into the routine clinical care of patients with CPRC
- Evaluate the clinical safety data for current and emerging therapies used for the treatment of CRPC
- Develop individualized management plans for patients with CPRC involving the selection, sequencing and combination of optimal treatment strategies

Accreditation and Certification

The Annenberg Center for Health Sciences at Eisenhower is accredited by the Accreditation Council for Continuing Medical Education to provide continuing medical education for physicians.

The Annenberg Center for Health Sciences at Eisenhower designates this enduring activity for a maximum of 1.0 AMA PRA Category 1 Credit™. Physicians should claim only the credit commensurate with the extent of their participation in the activity.

Disclosure Statement

It is the policy of the Annenberg Center for Health Sciences to ensure fair balance, independence, objectivity, and scientific rigor in all programming. All faculty and planners participating in sponsored programs are expected to identify and reference off-label product use and disclose any relationship with those supporting the activity or any others with products or services available within the scope of the topic being discussed in the educational presentation.

The Annenberg Center for Health Sciences assesses conflict of interest with its instructors, planners, managers, and other individuals who are in a position to control the content of CE/CME activities. All relevant conflicts of interest that are identified are thoroughly vetted by the Annenberg Center for fair balance, scientific objectivity of studies utilized in this activity, and patient care recommendations. The Annenberg Center is committed to providing its learners with high-quality CE/CME activities and related materials that promote improvements or quality in health care and not a specific proprietary business interest of a commercial interest.

In accordance with the Accreditation Council for Continuing Medical Education Standards, parallel documents from other accrediting bodies, and Annenberg Center for Health Sciences policy, the following disclosures have been made:

Faculty

Evan Ya-Wen Yu, MD

Research Support Agensys, Astellas, Bayer, Dendreon,

Genentech, Merck

Consultant Bayer, Churchill, EMD Serono, Janssen,

Merck

The faculty for this activity has disclosed that there will be no discussion about the use of products for non-FDA approved applications.

Additional content planners

The following have no significant relationship to disclose: Eugene Cullen, MD (peer reviewer)

Greg Scott, PharmD (medical writer)

Annenberg Center for Health Sciences

Charles Willis, Director of Continuing Education, consults for Pfizer, Inc; John Bayliss, VP, Business Development, spouse is an employee of Amgen, Inc; all other staff at the Annenberg Center for Health Sciences at Eisenhower have no relevant commercial relationships to disclose.

The ideas and opinions presented in this educational activity are those of the faculty and do not necessarily reflect the views of the Annenberg Center and/or its agents. As in all educational activities, we encourage practitioners to use their own judgment in treating and addressing the needs of each individual patient, taking into account that patient's unique clinical situation. The Annenberg Center disclaims all liability and cannot be held responsible for any problems that may arise from participating in this activity or following treatment recommendations presented.

This activity is supported by an independent educational grant from **AbbVie** and **Sanofi Genzyme**.

This activity is an online enduring material. Successful completion is achieved by reading and/or viewing the materials, reflecting on its implications in your practice, and completing the assessment component.

The estimated time to complete the activity is 1.0 hour.

This activity was originally released on October 20, 2017 and is eligible for credit through February 28, 2019.

Our Policy on Privacy

Annenberg Center for Health Sciences respects your privacy. We don't share information you give us, or have the need to share this information in the normal course of providing the services and information you may request. If there should be a need or request to share this information, we will do so only with your explicit permission. See Privacy Statement and other information at http://www.annenberg.net/privacy-policy/

Contact Information

For help or questions about this activity please contact Continuing Education:

ce@annenberg.net

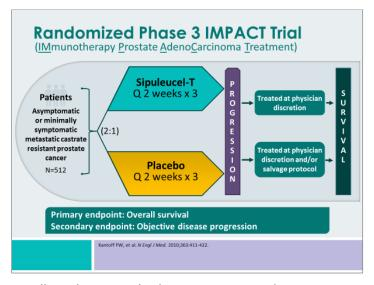


Optimizing Patient Outcomes in Castration-Resistant Prostate Cancer: Moving Urologists From Knowledge to Action

1. What role does sipuleucel-T play in the treatment of patients with metastatic castration-resistant prostate cancer?

Answer

The efficacy of sipuleucel-T in improving overall survival (OS) in men with metastatic castration-resistant prostate cancer (mCRPC) was first demonstrated in 2 small phase 3 trials. Time to disease progression was not improved, however. To confirm the OS benefit, the phase 3 Immunotherapy for Prostate Adenocarcinoma Treatment (IMPACT) trial randomized 512 patients in a 2:1 ratio to sipuleucel-T or placebo administered every 2 weeks for a total of 3 infusions.



Initially, only men with Gleason score ≤7 and no symptoms were enrolled, but these criteria were amended following further analysis of the earlier studies to include men with any Gleason score and whose disease was minimally symptomatic. Patients could have undergone no more than 2 chemotherapy regimens.

In the IMPACT trial, median survival was 25.8 months vs 21.7 months in the sipuleucel-T and placebo groups, respectively, over a median follow-up of 34.1 months.³ Death occurred in 61.6% and 70.8% (hazard ratio [HR] 0.78; *P*=0.03) and time to objective disease progression was 14.6 weeks vs 14.4 weeks, respectively. Reduction of the prostate specific antigen (PSA) level ≥50% occurred in 2.6% and 1.3% of sipuleucel-T and placebo patients, respectively.

The most common adverse events (sipuleucel-T vs placebo) were: chills (54.1% vs 12.5%), fatigue (39.1% vs 38.1%), fever (29.3% vs 13.7%), nausea (28.1% vs 20.8%), and headache (16.0% vs 4.8%). A grade ≥3 adverse event occurred in 6.8% and 1.8% of sipuleucel-T and placebo patients, respectively, of which chills and fatigue were the most common.

Post hoc analysis of the IMPACT results showed the PSA level to be the strongest baseline prognostic factor for OS.⁴ The OS benefit with sipuleucel-T was greater for patients in the lowest baseline PSA quartile (≤22.1 ng/mL) (HR 0.51; 95% confidence interval [CI] 0.31-0.85) compared with the highest PSA quartile (>134 ng/mL) (HR 0.84, 95% CI 0.55-1.29).

Survival Benefit of Sipuleucel-T Is **Greater When PSA Is Lower IMPACT: OS by Baseline PSA** Baseline PSA (ng/mL) (N=128 for all categories) Median OS, mo ≤22.1 >22.1-50.1 >50.1-134.1 >134.1 41.3 20.4 18.4 Sipuleucel-T 20.1 15.0 15.6 Control 28.3 Difference 13.0 7.1 5.4 2.8 HR (95% CI) 0.51 0.74 0.81 0.84 (0.31-0.85) (0.47 - 1.17)(0.52 - 1.24)(0.55-1.29)HR, hazard ratio; OS, overall survival; PSA, prostate mer PF, et al. Urology, 2013:81:1297-1302.

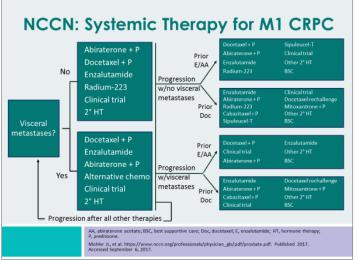
Lower tumor burden in the lowest PSA quartile may explain this finding. The greatest difference in OS was seen at 3 years following treatment, although only a third of the study population experienced survival of this length. While not prospectively validated, the results of IMPACT suggest that sipuleucel-T should be used selectively for asymptomatic patients with more indolent, lower volume mCRPC as opposed to patients with rapidly progressive or extensive disease.



2. What should be done if a patient progresses on either abiraterone or enzalutamide? Should he be switched to the other or move on to a therapeutic agent with a very different mechanism of action?

Answer

Algorithms such as the one developed by the National Comprehensive Cancer Center⁵ provide guidance regarding systemic therapy for metastatic castration-resistant prostate cancer (mCRPC).



However, the algorithms provide no clear pathway regarding sequencing because of limited evidence from randomized clinical trials. Results of 3 trials have shown a prostate specific antigen (PSA) response ≥50% ranging from 3% to 13% with abiraterone in patients who have progressed on second-line enzalutamide.⁶⁻⁸

	_		nzalutamide			
Study	dy N Sequence (order drugs administered)		PSA Response Enzalutamide Therapy (≥50%)	Response to Abirateron PSA Response Median PFS (≥50%)		e Therapy Median OS
lleana 2012	24	Docetaxel Enzalutamide Abiraterone		13%	2.4 months	
Noonan 2013	30	Docetaxel Enzalutamide Abiraterone	60%	3%	15.4 weeks	50.1 weeks
Loriot 2013	38 Docetaxel Enzalutamide Abiraterone			8%	2.7 months	7.2 months

Median overall survival (OS) ranged from 7 to nearly 12 months. ^{7,8} A better, albeit modest, response has been observed with enzalutamide following progression on docetaxel and/or abiraterone. ⁹⁻¹⁴ PSA response ≥50% ranged from 13% to 40%, with 46% experiencing a 30% PSA response in 1 trial. ¹²

Enzalutamide after abiraterone \rightarrow Better outcome Does this inform sequencing?							
Study	N	Sequence	PSA Response	Response to Enzalutamide Therapy			
		(order drugs administered)	Abiraterone Therapy (≥50%)	PSA Response (≥50%)	Median PFS	Median OS	
Bianchini 2013	39	D, A, E	38.4%	12.8%	2.8 months	Not reached	
Schrader 2013	35	D, A, E	45.7%	28.6%		7.1 months (mean)	
Thomsen 2013	24	D, A, E	58% (>30%)	46% (>30%)		4.8 months	
Badrising 2013	61	D, A, E	-	21%	12 weeks	8 months	
Bournakis 2013	25	D, A/O, E		40%	-	-	
Cheng 2015	165	D, A, E	-	19%	2.8 months (mean)	12.2 months	

Median OS ranged from 4.8 months to 12.2 months in 5 of the 6 trials and was not reached in the other trial.⁹

While these results do not provide a clear pathway for sequencing, they suggest that there must be many mechanisms of resistance in common between abiraterone and enzalutamide. Consequently, when a patient's disease progresses, it would be reasonable to switch class of therapy, eg, hormone to radiopharmaceutical or chemotherapy.



Basic Principles for Sequencing

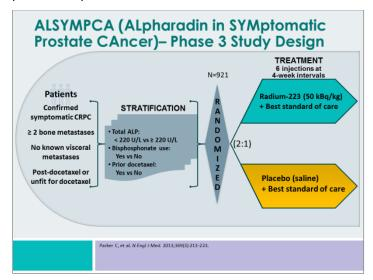
- Available evidence does not provide clear pathway for sequencing
- Start with the most effective treatment with the least toxicity
- Switch classes of therapy if there is clear evidence of resistance (eg, hormones to chemotherapy)
- Avoid overlapping treatments that may be antagonistic (eg, steroids and vaccines)
- · Participate in clinical trials whenever possible

Oh W. OncLive. http://www.onclive.com/publications/obtn/2012/december-2012/sequencing-of-novelprostate-cancer-agents-is-a-work-in-progress/2. Accessed September 6, 2017. Consideration should also be given to offering the patient the option to enroll in a clinical trial. The benefits and limitations of each option, along with consideration of potential side effects and cost of treatment, should be included in a discussion with the patient as part of the shared decision-making process. Other team members may be involved to provide further support to the patient, to answer questions, and to help the patient successfully transition to a new treatment plan. This can be particularly helpful when care may be provided by team members previously unfamiliar to the patient.

3. Should radium-223 be used before or after chemotherapy?

Answer

Radium-223 is an alpha particle-emitting radioactive therapeutic agent indicated for the treatment of patients with castration-resistant prostate cancer (CRPC), symptomatic bone metastases, and no known visceral metastatic disease.¹⁵ Patients with ≥2 bone metastases but no known visceral metastases treated with radium-223 in the phase 3 Alpharadin in Symptomatic Prostate Cancer (ALSYMPCA) trial



showed a survival benefit vs placebo (14.9 months vs 11.3 months, respectively; hazard ratio [HR] 0.70; 95% confidence interval [CI] 0.58-0.83). Previous treatment with docetaxel had no impact since the survival benefit vs placebo was similar in patients who had been (HR 0.70, 95%)

CI 0.56-0.88) and who had not been (HR 0.69, 95% CI 0.52-0.92) pretreated with docetaxel.

Previous treatment with docetaxel was associated with a higher incidence of adverse events after receiving radium-223 than the no previous docetaxel subgroup (95% vs 90%, respectively). A grade 3/4 adverse event occurred in 62% and 54% of patients, respectively. The previous docetaxel group had a higher incidence of grade 3/4 thrombocytopenia with radium-223 than with placebo (9% vs 3%, respectively). In contrast, the incidences of grade 3/4 anemia and neutropenia were similar between radium-223 and placebo within each docetaxel subgroup.

Significant baseline predictors for grade 2-4 hematologic toxicities related to radium-223 were identified using logistic regression analysis. Predictors for anemia were extent of disease (6-20 vs <6 bone metastases, odds ratio [OR] 2.76; P=0.022), total alkaline phosphatase (OR 2.00; P=0.019), and elevated prostate specific antigen (PSA) level (OR 1.65; P=0.006).



ALSYMPCA: Predisposing Factors for Hematologic Toxicity Hemoglobin (n=870) Neutrophils (n=867) Platelets (n=870) Baseline variable Parameter Parameter Parameter P value P value P value estimates estimates estimates Study tx (Ra-223/Pbo) -1.57 0.027 -18.56 <0.0001 -10.18 <0.0001 -0.08 NS -1.22 NS bisphosphonates (Y/N) Prior docetaxel (Y/N) -1.32 -3.04 0.023 -6.04 <0.0001 NS EOD ≥6 mets including -2.54 0.008 -3.45 -6.59 0.001 NS superscan (Y/N) Prior EBRT to bone for 2.21 0.001 3.91 0.003 2.30 NS Total ALP (≥220 U//L/<220 U/L) -3.07 < 0.0001 -4.91 0.001 ker C, et al. J Clin Oncol. 2013;31:abstract 5060.

Predictors for thrombocytopenia were prior docetaxel (OR 2.16; *P*=0.035), elevated PSA level (OR 1.83; *P*=0.016), decreased platelets (OR 1.44; *P*=-0.030), and decreased hemoglobin (OR 1.35; *P*=0.008).

Overall, these data indicate that adequate hematologic parameters are more important for choosing radium-223

than a prior history of docetaxel. Thus, strict eligibility criteria for radium-223 include an initial absolute neutrophil count (ANC) $\geq 1500/\mu L$, platelet count $\geq 100,000/\mu L$, and hemoglobin $\geq 10 \text{ g/dL}$.

Radium-223 Before or After Chemotherapy? Practical Considerations

- Only FDA-approved for patients who lack visceral metastasis
- · Stringent eligibility requirements for treatment
- Initial ANC ≥1,500/L with subsequent ≥1,000/L
 - Hb ≥10 g/dL
 - PLT ≥100,000/L with subsequent ≥50,000/L
- Requires preauthorization, while chemotherapy with docetaxel does not

ANC, absolute neutrophil count; Hb, hemoglobin; PLT, platelets

Prior to subsequent administration of radium-223, the ANC should be $\geq 1000/\mu L$ and platelet count $\geq 50,000/\mu L$. ¹⁵

4. What strategies are effective to prevent toxicity related to cabazitaxel?

Answer

Febrile neutropenia, diarrhea, and hematuria were the adverse events most commonly observed in phase 3 clinical trials of cabazitaxel in patients with metastatic castration-resistant prostate cancer (mCRPC). 19-21

	CBZ 20 + PRED (n=580)	CBZ 25 + PRED (n=595)
Any grade TEAE	91.2%	93.9%
Grade 3-4 TEAE	39.7%	54.5%
Serious TEAE	30.5%	43.2%
TEAE leading to permanent treatment discontinuation	16.4%	19.5%
lost frequent grade 3-4 TEAEs		
Febrile neutropenia	2.1%	9.2%
Hematuria	1.9%	4.2%
Diarrhea	1.4%	4.0%
Fatigue	2.6%	3.7%
Urinary tract infection	1.7%	2.2%
Bone pain	1.7%	2.2%
Asthenia	1.9%	2.0%
Vomiting	1.2%	1.3%
Nausea	0.7%	1.2%
TEAE, treatment-emergent adverse event.		

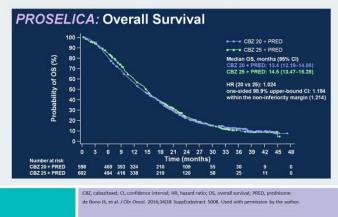
As recommended in the 2015 American Society of Clinical Oncology guidelines, febrile neutropenia is best prevented

with prophylactic granulocyte colony stimulating factor. 22 It is best to administer pegfilgrastim the same day as cabazitaxel, compared with 24 hours after cabazitaxel, as same-day administration has been shown to significantly reduce the infection rate during cycle 1 (6% vs 26%, respectively; P=0.01). 23

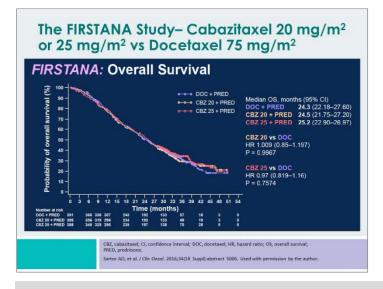
Modifying the dose of cabazitaxel is also appropriate to minimize the toxicities associated with cabazitaxel. The dose can be lowered from 25 mg/m² to 20 mg/m² since the incidences of most adverse events are less with the lower dose. Moreover, results of the PROSELICA trial showed overall survival (OS) to be similar at the 2 dose levels (13.4 vs 14.5 months),



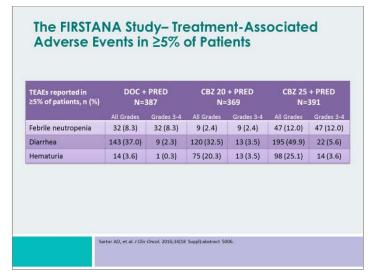
The PROSELICA Study— Cabazitaxel 20 vs 25 mg/m²



while grade 3/4 adverse events were more frequent with the higher dose (39.7% vs 54.5%).²⁰ The most frequent grade 3/4 adverse events in the 20 mg/m² vs 25 mg/m² groups were febrile neutropenia (2.1% vs 9.2%), hematuria (1.9% vs 4.2%), and diarrhea (1.4% vs 4.0%). Similar observations have been observed in the FIRSTANA trial. In FIRSTANA, efficacy outcomes of median OS (24.5 months vs 25.2 months)



and progression-free survival (4.4 months vs 5.1 months) were similar in the lower and higher dose groups. However, febrile neutropenia, diarrhea, and hematuria were more frequent with the 25 mg/m^2 dose.



Also in FIRSTANA, grade 3/4 adverse events occurred in 41.2% and 60.1% of patients treated with 20 mg/m² compared with 25 mg/m², respectively.²¹

In September 2017, the US Food and Drug Administration approved the 20 mg/m² dose of cabazitaxel (in combination with prednisone) for the treatment of patients with mCRPC previously treated with a docetaxel-containing regimen.

5. Under what circumstances should there be a concern about small cell or neuroendocrine prostate cancer?

Answer

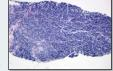
A subset of patients with metastatic castration-resistant prostate cancer (mCRPC) can develop neuroendocrine prostate cancer (NEPC) following androgen deprivation

therapy (ADT).^{24,25} NEPC is an aggressive variant of prostate cancer with overall survival typically less than 1 year from time of detection.²⁶



Neuroendocrine/Small-Cell Prostate Cancer

- De novo presentation rare (<1% new diagnoses)
- · May arise as a mechanism of resistance to ADT
- · Metastatic disease, including unusual sites of metastases
- · Low or modestly rising PSA
- · Paraneoplastic syndromes (uncommon)
- Elevated CEA or serum neuroendocrine markers (chromogranin, neuron specific enolase) can support the diagnosis
- Tissue IHC expresses chromogranin A and synaptophysin
- Treated like small-cell lung cancer platinum-doublet chemotherapy, eg, cisplatin or carboplatin with etoposide



ADT, androgen deprivation therapy, CEA, carcinoembryonic antigen; IHC, immunohistochemical; PSA, prostate specific antigen.

NEPC tumors retain many of the common prostate cancer genomic alterations as they appear to arise clonally from a prostate adenocarcinoma precursor. However, new molecular alterations occur as well.²⁵ Treatment-emergent NEPC may occur in 30% to 40% of patients with mCRPC, including 10% to 15% with pure small cell histology and about 25% with a phenotype intermediate between adenocarcinoma and small cell.²⁶

The typical presentation of NEPC is in the setting of predominant visceral metastases, ie, liver metastases, bulky lymphadenopathy, low prostate specific antigen (PSA) level despite high volume disease and/or predominantly lytic rather than blastic bone metastases.²⁴

Situations to Perform a Metastatic Biopsy

- Visceral lesions, especially liver metastasis
- Extremely bulky lymph nodes (>5 cm)
- Low PSA in the setting of very high volume disease
- Predominantly lytic rather than blastic bone metastases

PSA, prostate specific antigen.

Investigation for NEPC is warranted in patients who have particularly aggressive mCRPC who have failed to respond to typical prostate cancer therapies, with progression in the setting of a low or nonrising PSA.²⁴ By themselves, serum

neuroendocrine markers have limited sensitivity, thus metastatic tumor biopsy is needed to make a definitive diagnosis. This is done morphologically or by immunohistochemical staining for neuroendocrine markers like chromogranin A or synaptophysin.

The choice of systemic therapy depends on the clinical context (de novo vs treatment-emergent) and pathologic findings (small cell vs focal neuroendocrine differentiation). Cytotoxic chemotherapy is preferred over androgen pathway inhibitors, such as abiraterone or enzalutamide, when biopsy reveals pure small cell differentiation. For fit patients, carboplatin plus docetaxel is reasonable if the biopsy also reveals concomitant persistent androgen receptor expression. A platinum-etoposide doublet may be preferred in cases with minimal evidence of dependence on AR signaling. Cytotoxic chemotherapy and/or androgen signaling inhibitors can be used if the biopsy reveals highadenocarcinoma with focal neuroendocrine differentiation or intermediate phenotypic features without frank small cell morphology. 5,27 Alternatively, a taxane plus carboplatin can be considered for patients who are fit. However, given the relatively poor outcomes and aggressive clinical course, participation in a prospective clinical trial is encouraged.



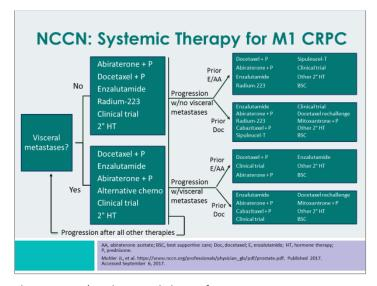
Case #1 - Allan

Allan, a 62-year-old man who received sipuleucel-T for metastatic castration-resistant prostate cancer (mCRPC) was found to have progressive disease based on rising prostate specific antigen (PSA) level and imaging. He is experiencing mild pain that is effectively treated with asneeded ibuprofen. Imaging shows metastatic disease involving bone and lymph nodes (3-5 cm) in the pelvis and retroperitoneum. He has a history of chronic active hepatitis B with chronic low-level transaminitis (~3 times upper limit of normal).

What treatment options should be considered in this situation, given the Allan's comborbidities?

Answer

In this patient with mCRPC and visceral metastases, treatment options include docetaxel plus prednisone, abiraterone plus prednisone, enzalutamide, or entry into a clinical trial.⁵



The patient's abnormal liver function is an important consideration in selecting therapy. This would preclude the use of docetaxel due to concerns about an increased risk of toxicity and death.²⁸ Among the remaining choices, abiraterone plus prednisone and enzalutamide are the most extensively investigated. Elevations (placeboadjusted) in transaminase levels have been observed in 6% to 7% of chemotherapy-naïve patients with mCRPC treated with abiraterone plus prednisone

COU-AA-302: Abiraterone in Chemotherapy-Naïve—Safety

Adverse Event	Abiraterone + P (n=54		Placebo + Prednisone, % (n=540)		
	All Grades	Grades 3/4	All Grades	Grades 3/4	
Fatigue	39	2	34	2	
Fluid retention	28	0.7	24	1.7	
Hypokalemia	17	2	13	2	
Hypertension	22	4	13	3	
Cardiac disorders	19	6	16	3	
Atrial fibrillation	4	1.3	5	0.9	
ALT increased	12	5.4	5	0.8	
AST increased	11	3.0	5	0.9	

Most ALT and AST increases occurred during the first 3 months of treatment.

Ryan CJ, et al. N Engl J Med. 2013;368:138-148.

and in <1% of patients treated with enzalutamide. 29,30

PREVAIL: Key Enzalutamide Adverse Events

	All Grad	les, %	Grade ≥3 Events, %		
Adverse Event	Enzalutamide (n=871)	Placebo (n=844)	Enzalutamide (n=871)	Placebo (n=844)	
Hypertension	13.4%	4.1%	6.8%	2.3%	
Any cardiac adverse event	10.1%	7.8%	2.8%	2.1%	
ALT increased	0.9%	0.6%	0.2%	0.1%	
Seizure	0.1%*	0.1%#	0.1%*	0	

*This seizure (n=1) occurred after the data cutoff dat *Seizure in placebo arm was classified as grade 2 ALT, alanine aminotransferase. Beer TM, et al. N Engl J Med. 2014;371(5):424-433.

Consequently, enzalutamide would be a better choice than abiraterone plus prednisone as the next step in therapy.



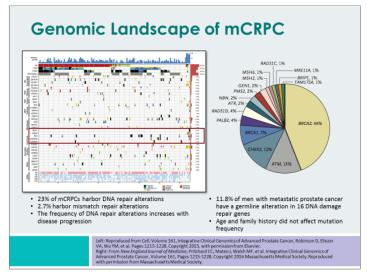
Case #2 - Todd

Todd, a 55-year-old male, initially presented with de novo prostate cancer that had metastasized to the bones diffusely and multiple retroperitoneal lymph nodes. First-line treatment consisted of androgen deprivation therapy (ADT) with 6 cycles of docetaxel chemotherapy. He had a good initial response with an undetectable prostate specific antigen (PSA) level. Unfortunately, soon after completion of docetaxel, his PSA rose rapidly, indicating castration-resistant disease. He was subsequently treated with abiraterone/prednisone for 5 months, but then progressed with a rising PSA, multiple new bone metastases, and new bone pain.

Todd was given cabazitaxel plus prednisone due to his rapid progression after docetaxel for hormone-sensitive disease. His PSA declined slightly over the first 3 cycles but then started to rise slightly to 5.3 ng/mL. Imaging revealed multiple new liver metastases. A metastatic liver biopsy revealed no small cell morphology; immunohistochemistry was negative for chromogranin A and synaptophysin. His biopsy tissue revealed genetic alterations in BRCA2. This was surprising since he had no family history of prostate, breast, or ovarian cancer. Enrollment into a clinical trial investigating poly(adenosine diphosphate [ADP]-ribose) polymerase (PARP) inhibitor was not considered since he was not able to travel. Instead, treatment with docetaxel plus carboplatin was initiated, resulting in decreased size of his liver metastases and improvement of his bone pain.

Discussion

Disease progression is common in men with castration-resistant prostate cancer (CRPC) requiring thoughtful use of sequential therapy based on evolving evidence that includes genomic profiling to identify the molecular subtype.⁵ One recent investigation found that approximately 90% of patients with metastatic prostate cancer (mCRPC) harbor clinically actionable molecular mutations, with 23% having DNA repair pathway and 8% harboring germline mutations.³¹



The most frequent aberrant genes were androgen receptor (62.7%), E26 transformation-specific fusion (56.7%), *TP53* (53.3%), and *PTEN* (40.7%).

Another recent investigation found that 11.8% of men with mCRPC harbored germline DNA-repair gene mutations, most commonly in the BRCA2 gene (5.3% of men).³² Mutation frequencies did not differ according to family history or age at diagnosis. Family genetic counseling is important when germline alterations are suspected.

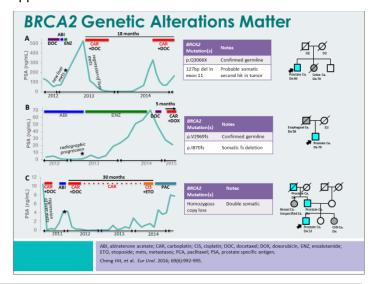
PARP inhibitors or other agents that induce double-strand breaks, eg, platinum chemotherapy, may lead to better response in patients having a DNA repair gene abnormality. A recent phase 2 trial showed that 14 of 16 (88%) evaluable patients with heavily pretreated mCRPC and a DNA repair mutation had a response to the PARP inhibitor olaparib compared with 2 of 33 (6%) patients without a DNA repair mutation. The 14 patients with a DNA repair mutation included all 7 with BRCA2 loss (4 with biallelic somatic loss and 3 with germline mutations) and 4 of 5 with ATM mutations.

In summary, preliminary data such as these suggest that there is likely to be clinical benefit with platinum agents and PARP inhibitors; further investigation of patients with DNA repair abnormalities is ongoing.



Drug	Trial	Phase	N	Setting	NCT
Rucaparib	TRITON2	2	160	Post-taxane, post-AA and/or E; enriched	02952534
Rucaparib	TRITON3	2	400	vs MD/Pt choice or AA/E/DOC; post 1 prior 2 nd -gen API	02975934
Niraparib	GALAHAD	2	160	Post-taxane, post-AA and/or E	02854436
Olaparib	PROfound	3	340	vs E or AA; post 1 prior 2 nd - gen API	02987543
Talazoparib	-	2	-	-	-

Furthermore, tumor and germline DNA sequencing should be considered in the management of mCRPC to identify patients who are likely to derive benefit from this approach.



Case #3 - Jeff

Jeff, a 64-year-old male diagnosed with localized, prostate specific antigen (PSA) level 18 ng/mL, Gleason 4+5=9, T1c prostate cancer 4 years ago underwent radical prostatectomy. He had a good initial response with an undetectable PSA level. However, after 1 year, his PSA began to rise and it was followed for 1 year at which time his PSA level reached 10.4 ng/mL, resulting in his being started on androgen deprivation therapy (ADT). Jeff's PSA did not nadir to undetectable, so rather than going to intermittent ADT, he was kept on therapy. Two years later, his PSA had risen over the last 3 measurements (obtained quarterly) from 0.8 to 1.7 to 5.2 ng/mL.

Discussion

Jeff would be categorized as having M0 or non-metastatic castration-resistant prostate cancer (CRPC). Unfortunately, there currently are no options for treating nonmetastatic CRPC that result in an overall survival (OS) benefit. Treatments that improve OS in CRPC such as sipuleucel-T, abiraterone acetate, and enzalutamide, are approved for metastatic CRPC only. Of note, however, is that a preliminary press release in September 2017 (data not yet released) from the PROSPER trial showed that enzalutamide plus ADT delayed the development of clinically detectable metastases compared to ADT alone in patients with nonmetastatic CRPC whose only sign of underlying disease was a rapidly rising PSA level.³⁷

This preliminary report from PROSPER is encouraging, but is not sufficient to initiate enzalutamide in the nonmetastatic CRPC setting at this time. It is important to consider imaging, at this time, to accurately stage his CRPC. The importance of restaging his disease is emphasized by a recent finding that one-third (32%) of men thought to have nonmetastatic CRPC actually had progressed to metastatic CRPC.³⁸ If the patient were to undergo a CT and bone scan at this time, and metastatic disease were found, then he would be eligible for sipuleucel-T, abiraterone. enzalutamide, or docetaxel.



References

- 1. Small EJ, Schellhammer PF, Higano CS, et al. Placebo-controlled phase III trial of immunologic therapy with sipuleucel-T (APC8015) in patients with metastatic, asymptomatic hormone refractory prostate cancer. *J Clin Oncol.* 2006;24(19):3089-3094.
- 2. Higano CS, Schellhammer PF, Small EJ, et al. Integrated data from 2 randomized, double-blind, placebo-controlled, phase 3 trials of active cellular immunotherapy with sipuleucel-T in advanced prostate cancer. *Cancer.* 2009;115(16):3670-3679.
- 3. Kantoff PW, Higano CS, Shore ND, et al. Sipuleucel-T immunotherapy for castration-resistant prostate cancer. *N Engl J Med.* 2010;363(5):411-422.
- 4. Schellhammer PF, Chodak G, Whitmore JB, Sims R, Frohlich MW, Kantoff PW. Lower baseline prostate-specific antigen is associated with a greater overall survival benefit from sipuleucel-T in the Immunotherapy for Prostate Adenocarcinoma Treatment (IMPACT) trial. *Urology*. 2013;81(6):1297-1302.
- 5. Mohler JL, Antonarakis ES, Armstrong AJ, et al. NCCN Clinical Practice Guidelines in Oncology: Prostate Cancer. v2.2017. https://www.nccn.org/professionals/physician_gls/pdf/prostate.pdf. Published February 21, 2017. Accessed September 14, 2017.
- 6. Ileana E, Loriot Y, Albiges L, et al. Abiraterone in patients with metastatic castration-resistant prostate cancer progressing after docetaxel and MDV3100. *J Clin Oncol*. 2012;30(Suppl):Abstr 4554.
- 7. Loriot Y, Bianchini D, Ileana E, et al. Antitumour activity of abiraterone acetate against metastatic castration-resistant prostate cancer progressing after docetaxel and enzalutamide (MDV3100). *Ann Oncol.* 2013;24(7):1807-1812.
- 8. Noonan KL, North S, Bitting RL, Armstrong AJ, Ellard SL, Chi KN. Clinical activity of abiraterone acetate in patients with metastatic castration-resistant prostate cancer progressing after enzalutamide. *Ann Oncol.* 2013;24(7):1802-1807.
- 9. Bournakis E, Gyftaki R, Kafantari E, et al. Enzalutamide (ENZA) in heavily pretreated patients with bone metastatic castration resistant prostate cancer (mCRPC) resistant to androgen biosynthesis inhibitor (ABI) treatment- the Hellenic experience of the Name Patient Access Program (NPAP). Eur J Cancer. 2013;49(Suppl 3):Abstr 2906.
- 10. Bianchini D, Lorente D, Rodriguez-Vida A, et al. Antitumour activity of enzalutamide (MDV3100) in patients with metastatic castration-resistant prostate cancer (CRPC) pre-treated with docetaxel and abiraterone. *Eur J Cancer*. 2014;50(1):78-84.
- 11. Schrader AJ, Boegemann M, Ohlmann CH, et al. Enzalutamide in castration-resistant prostate cancer patients progressing after docetaxel and abiraterone. *Eur Urol.* 2014;65(1):30-36.
- 12. Thomsen FB, Roder MA, Rathenborg P, Brasso K, Borre M, Iversen P. Enzalutamide treatment in patients with metastatic castration-resistant prostate cancer progressing after chemotherapy and abiraterone acetate. *Scand J Urol.* 2014;48(3):268-275.
- 13. Badrising S, van dN, V, Van Oort IM, et al. Clinical activity and tolerability of enzalutamide (MDV3100) in patients with metastatic, castration-resistant prostate cancer who progress after docetaxel and abiraterone treatment. *Cancer.* 2014;120(7):968-975.
- 14. Cheng HH, Gulati R, Azad A, et al. Activity of enzalutamide in men with metastatic castration-resistant prostate cancer is affected by prior treatment with abiraterone and/or docetaxel. *Prostate Cancer Prostatic Dis.* 2015;18(2):122-127.
- 15. Xofigo. [package insert]. Whippany, NJ, Bayer HealthCare Pharmaceuticals Inc.; 2016
- 16. Hoskin P, Sartor O, O'Sullivan JM, et al. Efficacy and safety of radium-223 dichloride in patients with castration-resistant prostate cancer and symptomatic bone metastases, with or without previous docetaxel use: a prespecified subgroup analysis from the randomised, double-blind, phase 3 ALSYMPCA trial. *Lancet Oncol.* 2014;15(12):1397-1406.
- 17. Parker C, Nilsson S, Heinrich D, et al. Alpha emitter radium-223 and survival in metastatic prostate cancer. *N Engl J Med.* 2013;369(3):213-223.
- 18. Vogelzang NJ, Coleman RE, Michalski JM, et al. Hematologic safety of radium-223 dichloride: Baseline prognostic factors associated with myelosuppression in the ALSYMPCA trial. *Clin Genitourin Cancer*. 2017;15(1):42-52.



- 19. de Bono JS, Oudard S, Ozguroglu M, et al. Prednisone plus cabazitaxel or mitoxantrone for metastatic castration-resistant prostate cancer progressing after docetaxel treatment: a randomised open-label trial. *Lancet*. 2010;376(9747):1147-1154.
- 20. de Bono JS, Hardy-Bessard AC, Kim CS, et al. Phase III non-inferiority study of cabazitaxel (C) 20 mg/m² (C20) versus 25 mg/m² (C25) in patients (pts) with metastatic castration-resistant prostate cancer (,CRPC) previously treated with docetaxel (D). *J Clin Oncol*. 2016;34(Suppl):Abstr 5008.
- 21. Sartor AO, Oudard S, Sengelov L, et al. Cabazitaxel vs docetaxel in chemotherapy-naive (CN) patients with metastatic castration-resistant prostate cancer (mCRPC): A three-arm phase III study (FIRSTANA). *J Clin Oncol.* 2016;34(Suppl):Abstr 5006.
- 22. Smith TJ, Bohlke K, Lyman GH, et al. Recommendations for the Use of WBC Growth Factors: American Society of Clinical Oncology Clinical Practice Guideline Update. *J Clin Oncol.* 2015;33(28):3199-3212.
- 23. Bilen MA, Cauley DH, Atkinson BJ, et al. Safety of same-day pegfilgrastim administration in metastatic castration-resistant prostate cancer treated with cabazitaxel with or without carboplatin. *Clin Genitourin Cancer*. 2017;15(3):e429-e435.
- 24. Beltran H, Tomlins S, Aparicio A, et al. Aggressive variants of castration-resistant prostate cancer. *Clin Cancer Res.* 2014;20(11):2846-2850.
- 25. Beltran H. Update on the biology and management of neuroendocrine prostate cancer. *Clin Adv Hematol Oncol.* 2016;14(7):513-515.
- 26. Small EJ, Huang J, Youngren J, et al. Characterization of neuroendocrine prostate cancer (NEPC) in patients with metastatic castration resistant prostate cancer (mCRPC) resistant to abiraterone (Abi) or enzalutamide (Enz): Preliminary results from the SU2C/PCF/AACR West Coast Prostate Cancer Dream Team (WCDT). *J Clin Oncol.* 2015;33(Suppl):Abstr 5003.
- 27. Sweeney CJ, Chen YH, Carducci M, et al. Chemohormonal therapy in metastatic hormone-sensitive prostate cancer. *N Engl J Med.* 2015;373(8):737-746.
- 28. Taxotere. [package insert]. Bridgewater, NJ, sanofi-aventis U.S. LLC.; 2016.
- 29. Ryan CJ, Smith MR, de Bono JS, et al. Abiraterone in metastatic prostate cancer without previous chemotherapy. *N Engl J Med*. 2013;368(2):138-148.
- 30. Beer TM, Armstrong AJ, Rathkopf DE, et al. Enzalutamide in metastatic prostate cancer before chemotherapy. *N Engl J Med.* 2014;371(5):424-433.
- 31. Robinson D, Van Allen EM, Wu YM, et al. Integrative clinical genomics of advanced prostate cancer. *Cell.* 2015;161(5):1215-1228.
- 32. Pritchard CC, Mateo J, Walsh MF, et al. Inherited DNA-repair gene mutations in men with metastatic prostate cancer. *N Engl J Med.* 2016;375(5):443-453.
- 33. Bryant HE, Schultz N, Thomas HD, et al. Specific killing of BRCA2-deficient tumours with inhibitors of poly(ADP-ribose) polymerase. *Nature*. 2005;434(7035):913-917.
- 34. Fong PC, Boss DS, Yap TA, et al. Inhibition of poly(ADP-ribose) polymerase in tumors from BRCA mutation carriers. *N Engl J Med.* 2009;361(2):123-134.
- 35. Kaufman B, Shapira-Frommer R, Schmutzler RK, et al. Olaparib monotherapy in patients with advanced cancer and a germline BRCA1/2 mutation. *J Clin Oncol.* 2015;33(3):244-250.
- 36. Mateo J, Carreira S, Sandhu S, et al. DNA-Repair Defects and Olaparib in Metastatic Prostate Cancer. *N Engl J Med.* 2015;373(18):1697-1708.
- 37. Business Wire. Pfizer and Astellas announce positve top-line results from phase 3 PROSPER trial of XTANDI (enzalutamide) in patients with non-metastatic castration-resistant prostate cancer. http://www.businesswire.com/news/home/20170914005463/en/. Published September 14, 2017. Accessed September 18, 2017.
- 38. Yu EY, Miller K, Nelson J, et al. Detection of previously unidentified metastatic disease as a leading cause of screening failure in a phase III trial of zibotentan versus placebo in patients with nonmetastatic, castration resistant prostate cancer. *J Urol.* 2012;188(1):103-109.